# 0.44mm Even Bezel Video Wall with Clear & Flawless Vision

The 0.44 mm Even Bezel Video Wall offers seamless view throughout the assembled large screen. Also, it offers clear and vivid picture under bright circumstances by its non-glare screen.



Seamless Viewing Experience



**Smart Calibration** 



Clear View with Non-glare Panel



webOS Smart Signage Platform





# SEAMLESS VIEWING EXPERIENCE Groundbreaking 0.44mm Even Bezel The unprecedented razor-thin bezel – 0.44mm EVEN BEZEL and 0.88mm BEZEL TO BEZEL – which has been verified by Nemko\*, makes content look more actual by depicting a subject without any distortions. Seamlessly assembled on a large video wall screen, the 55SVM5F-H will provide an even more immersive experience for viewers. **NEWS** \* The 0.44mm even panel bezel and 0.88mm BtB size(borderless type, no metal bezel) have been verified by Nemko, a global institution that tests and certifies

#### **Smart Calibration**

Smart Calibration is a solution that enables error-free calibration by dramatically reducing time and costs compared to existing sensor calibration methods. It analyzes not only the color property differences of each individual display but also those of the connected displays, without the need for any additional manual color adjustments. Because it can be done in a matter of minutes with just the click of a remote control, this process is so simple. In addition, calibration can be set to automatically occur at regular intervals and brightness can be adjusted based on the surrounding environment, always delivering you the optimum image quality.



# Clear View with Non-glare Panel

Viewers can be annoyed by unnecessary light reflection when watching a screen under bright conditions. The 55SVM5F-H series has resolved such inconveniences by increasing the level of haze to 28%, which enhanced visibility and text readability.



# **Uniform Color Expression**

Poor uniformity around bezel boundaries can produce a dark appearance to corners, which doesn't look good on a large screen. However, the 55SVM5F-H has enhanced uniformity, including the four corners of the display, to deliver vivid and consistent color throughout the screen.



\* Uniformity among 13 points of the screen. Results based on in-house testing.

Actual test results may differ depending on environment and measuring equipment.

# Higher Viewing Angle

Large screens are usually positioned higher than human-eye level, making uniform picture quality essential for video walls. The viewing angle of the 55SVM5F-H is superior to that of non-IPS video walls, allowing it to display vivid colors with no distortion – even in areas that are not suitable for large screens.



Low Viewing Angle (Conventional)



50° High Viewing Angle\*
(LG 55SVM5F-H)

# Image Gap Reduction

The 55SVM5F-H includes an image improvement algorithm that can reduce image gaps among tiled displays when playing videos. Objects located on the bezel boundaries are adjusted for a seamless viewing experience.



\*The "Conventional" refers to displays which do not include an image improvement algorithm.

<sup>\*</sup> Results based on in-house testing. Actual test results may differ depending on environment and measuring equipment.

#### Intuitive Menu Structure

The menu structure has been optimized for commercial use. It simplifies accessibility and groups similar functions together, adopting an intuitive user interface for ease of use. With this way users can avoid trial-and-error when exploring desired functions and managing displays.



#### **Dedicated GUI for Portrait Orientation**

The conventional user interface was designed based on landscape-oriented consumer TV usage. The on-screen display of the 55SVM5F-H, however, consists of a long range menu with bigger font sizes of 9:16 ratio, creating a comfortable and efficient business environment.



#### Real-Time Care Service

Easier and faster maintenance are available with our optional cloud service solution Signage 365 Care\*. It remotely manages status of displays in client workplaces for fault diagnosis and remote-control services, ensuring the stable operation of a client's business.

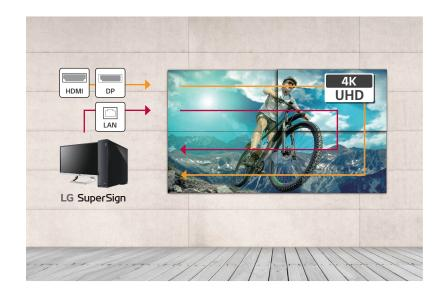


<sup>\*</sup>The availability of "Signage 365 Care" service can differ by region, so please contact the LG Sales representative in your region for further details.

# Daisy Chain Capability

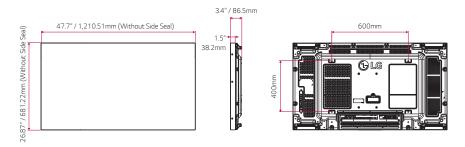
A LAN daisy chain allows you to control and monitor video walls and even update their firmwares at once. Also, through UHD daisy chain using HDMI and DisplayPort, you can easily set up a UHD video wall without the need of DisplayPort MST or Matrox graphics card.

55SVM5F-H



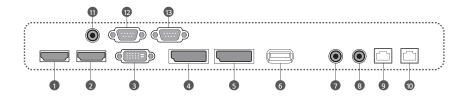
#### **DIMENSION**

55"



## **CONNECTIVITY**

55"



11 IR IN

12 RS232C IN

**13** RS232C OUT

1 HDMI IN 1

3 DVI-D IN

2 HDMI IN 2

6 USB 2.0 IN 7 AUDIO IN

AUDIO IN

8 AUDIO OUT
9 LAN IN

4 DP IN

5 DP OUT 10 LAN OUT





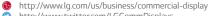
<sup>\*</sup> Dimensions & Jack Panels (Read/Side) may differ from the above image, so please contact LG sales team to verify before ordering.

## **SPECIFICATION**

#### 55SVM5F-H

	Screen Size		55"
Panel	Panel Technology		IPS
	Aspect Ratio		16:9
	Native Resolution		1,920 x 1,080 (FHD)
	Brightness (Typ.)		500 nits
	Contrast Ratio		1,100:1
	Dynamic CR <sup>1)</sup>		500,000:1
	Viewing Angle (H x V)		178° x 178°
	Color Depth		1.07 Billion (10 bit)
	Response Time		8 ms (G to G)
	Surface Treatment		Haze 28%
	Life Time (Typ.)		60,000 Hrs
	Operation Hours		24 Hrs
	Orientation		Portrait & Landscape
Connectivity	Input		HDMI (2), DP, DVI-D, Audio, USB 2.0
	Output		DP. Audio
	External Control		RS232C In/Out, RJ45 (LAN) In/Out, IR In
	Bezel Color		Black
Mechanical Specification	Bezel Width		0.44 mm (Even)
	Monitor Dimension (W x H x D)		47.7" x 26.8" x 3.4" / 1,210.51 x 681.22 x 86.5 mm
	Weight (Head)		37 lbs / 16.8 ka
	Carton Dimensions (W x H x D)		53.3" x 33.7" x 10.4" / 1,353 x 855 x 263 mm
	Packed Weight		52 lbs / 23.6 kg
	Handle		Yes
	VESA™ Standard Mount Interface		600 x 400 mm
Key Feature	Internal Memory 8GB (System 4GB, Available 4GB), Temperature Sensor, BLU Sensor (for Smart Calibration), Tile Mode (Up to 15x15), UHD Daisy Chain (Up to 10x10), Natural Mode @Tile Mode, Smart Calibration, Power on Status, DPM Wak Up, Smart Energy Saving, File Play with USB, USB Cloning, Contents Scheduling (USB, Internal Memory), Calibration Mode, PM Mode, HDMI-CEC <sup>2</sup> ), Wake on LAN, Content Rotation, OSD Portrait Mode, SetID Setup (Manual, Auto), Failover, N Signal Image (Up to SMB), Embedded Template, OPS Power Control, Scan Inversion (with Pwot Mode)		
Environmental	Operation Temperature		32°F to 104°F / 0°C to 40°C
Conditions	Operation Hum		10% to 80%
Power	Power Supply		100-240V~, 50/60Hz
	Power Type		Built-In Power
	Power	Typ. / Max.	200W / 250W
	Consumption	Smart Enegy Saving	105W
Certification	Safety		IEC 60950-1 / EN 60950-1 / UL 60950-1
	EMC		FCC Class "A" / CE / KC
	ErP / Energy Star		Yes (EU Only) / Yes (Energy Star 8.0)
Media player Compatibility	OPS Type Compatible		Yes (Piggyback)
	External Media Player Attachable		Yes (MP500 / MP700)
Software Compatibility	Content Management Software		SuperSign CMS
	Control and Monitoring Software		SuperSign Control / Control+
	Signage365Care		Yes
Accessories	Basic		Remote Controller, Power Cord, RS232C Cable, LAN Cable, DP Cable, IR Receiver, Guide Bracket, Screws, Manual
	Optional		Wall Mount (Landscape: WM-L640V, Portrait: WM-P640V), OPS Kit (KT-OPSF)
	- p		

 $<sup>^{\</sup>rm 1)} \mbox{The luminosity ratio of Full Black/Full White color on video input condition.}$ 



http://www.twitter.com/LGCommDisplays

http://www.facebook.com/LGcommercialdisplays

http://www.linkedin.com/company/lg-commercial-displays-usa

http://www.youtube.com/lgcommercialdisplayusa





<sup>2)</sup> Availability may differ by equipment.

<sup>\*</sup> Specifications are subject to change without notice, so please contact LG sales team to verify before ordering.